AT A GLANCE

TRANSPORTATION TRANSPORTATION





JR East's 7,512.6 km* railway network (excluding the Tokyo Monorail) covers the eastern half of Honshu (Japan's main island), including the Tokyo metropolitan area.

7,474.2 km as of April 1, 2014, following the abolishment of the Iwaizumi Line



See pp. 036-039 for more information

Principal Businesses

Tokyo Metropolitan Area Network Trains serving in the Tokyo metropolitan area, the largest market in Japan

Intercity Network Centered on Shinkansen High-speed train services linking Tokyo with major cities and other intercity transportation

Railcar Manufacturing Operations
From the fiscal year ended March 31, 2014, reclassified into the Transportation reporting segment from Others

NON-TRANSPORTATION STATION SPACE UTILIZATION





Profile

About 17 million passengers use JR East's railway stations every day. Station space utilization offers retailing and restaurant services to these customers through outlets at railway stations and sales inside trains.



See pp. 040-041 for more information

Principal Businesses


Retailing activities, such as kiosk outlets, convenience stores, and ecute shopping centers at railway stations and sales of snacks, drinks, and other goods inside trains

Restaurants

Fast-food restaurants and a variety of other restaurants operated mainly at or near railway stations

NON-TRANSPORTATION

SHOPPING CENTERS & OFFICE BUILDINGS







JR East leases space to retailers and other tenants in shopping centers and office buildings developed on property already owned by JR East, within or near railway station premises, throughout its service area.



See pp. 042-043 for more information

Principal Businesses

Shopping Centers

Development and leasing of space to retailers and other tenants in shopping centers at railway stations

Office Buildings
Development and operation of buildings used primarily as office space

NON-TRANSPORTATION **OTHERS**









Profile

Major businesses in other services include hotel operations, advertising and publicity, travel agency services, wholesales, truck delivery services, information processing, cleaning services, station operations, credit card business and other services.



See pp. 044-046 for more information

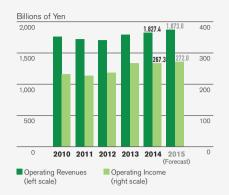
Principal Businesses

Hotel Operations Chain hotel businesses, including *Metropolitan Hotels* and *HOTEL METS*, operated as part of the JR East Hotel Chain

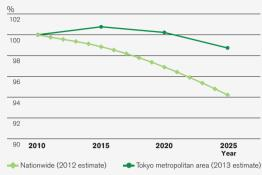
Advertising and Publicity

Advertising and publicity in railway stations and in and on railcars

OPERATING REVENUES AND OPERATING INCOME

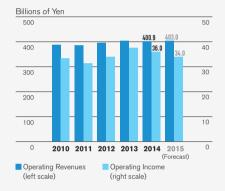


TOTAL POPULATION OF JAPAN



The population of the Tokyo metropolitan area is projected to increase further until the middle of the 2010s, while that of Japan as a whole is forecast to continue decreasing.

OPERATING REVENUES AND OPERATING INCOME



NUMBER OF BUSY STATIONS



More than 200,000 Passengers per Day

With hundreds of thousands of users a day, stations offer JR East an ideal place for developing the life-style service business.

Notes

93

5

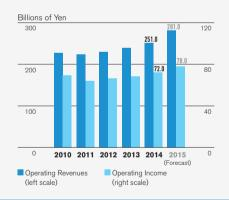
12

18

- Tokyu = Tokyu Corporation
 - Year ended March 31, 2013 for JR Central and JR West, year ended March 31, 2014 for JR East and Tokyu.

 - Data is based on figures from JR Central, JR West, and Tokyu
 - . The numbers of station users at stations of JR Fast, JR Central, and JR West represent twice the number of passengers embarking.

OPERATING REVENUES AND OPERATING INCOME



OPERATING REVENUE COMPARISON OF MAJOR DEPARTMENT STORES. RETAIL SALES. AND CONVENIENCE STORES

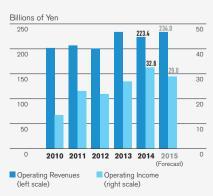
■ More than 100,000 Passengers per Day



Located close to train stations, JR East's shopping facilities boast sales that rival those of major department stores.

- Takashimaya = Takashimaya Company, Limited; 7-Eleven Japan = Seven-Eleven Japan Co., Ltd.; Tokyu = Tokyu Corporation
 Year ended March 31, 2014 (year ended February 28, 2014, for Takashimaya and 7-Eleven Japan)
- Data is based on figures from the financial press releases of each company.
- The following figures are used as operating revenues:
 JR East: Station space utilization, segment revenues from outside customers; Takashimaya: Department store business, segment revenues from outside customers; 7-Eleven Japan: Total store sales (nonconsolidated); Tokyu: Retail operating revenues; and JR West: Sales of goods and food services business, segment revenues from third parties

OPERATING REVENUES AND OPERATING INCOME



SUICA ELECTRONIC MONEY-TRANSACTIONS AND COMPATIBLE STORES

Left scale: Compatible stores Right scale: Transactions per day (millions)



Suica electronic money is accepted at over 240,000 stores and was used for a one-day record of 4.0 million transactions as of March 31, 2014.

Figures are as of March 31, 2014

Figures include results of other affiliated stores